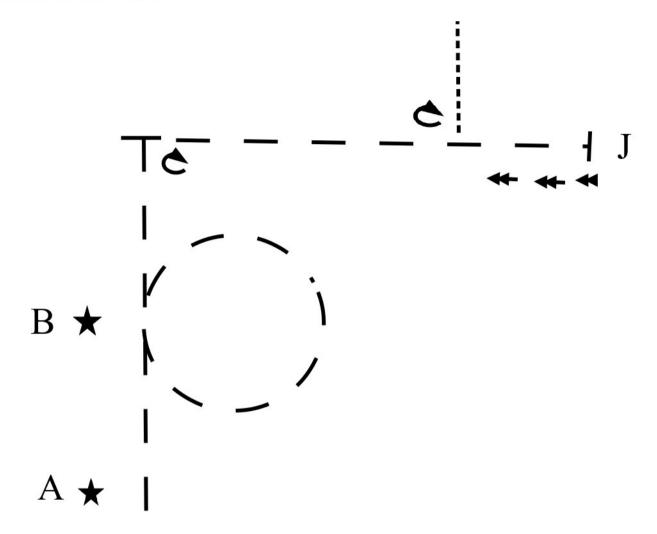


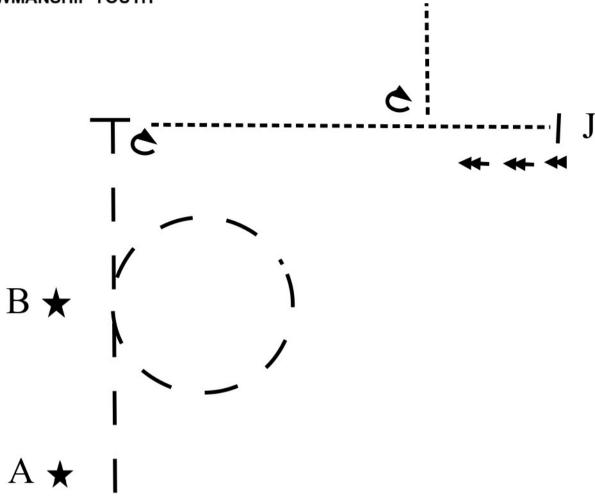
- 1. Jog to the B and stop
- 2. Perform circle at trot as shown
- 3. Trot until even with Judge and stop
- 4. Set up
- 5. Perform 1 1/4 turn
- 6. walk to the judge but halfway break to the trot
- 7. stop and set up
- 8. inspection
- 9. when dismissed back approx. 1 horse length
- 10.perform 3/4 turn and walk out

SHOWMANSHIP R.O.



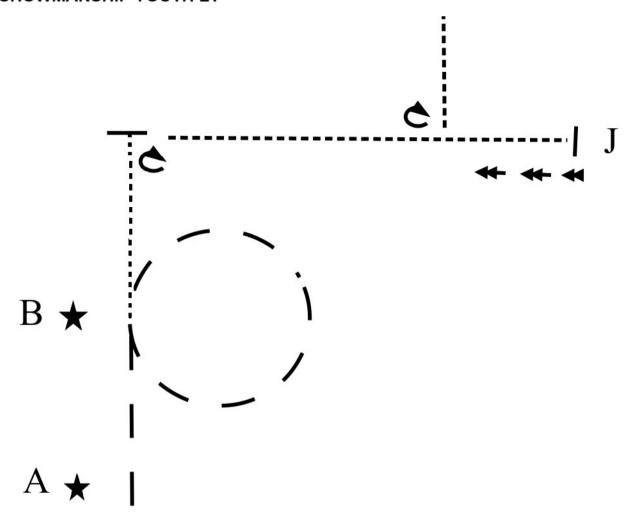
- 1. Trot to the B
- 2. Perform circle at trot as shown
- 3. Trot until even with Judge and stop
- 4. Set up
- 5. Perform 1 1/4 turn
- 6. trot to the judge
- 7. stop and set up
- 8. inspection
- 9. when dismissed back approx. 1 horse length
- 10.perform 3/4 turn and walk out

SHOWMANSHIP YOUTH



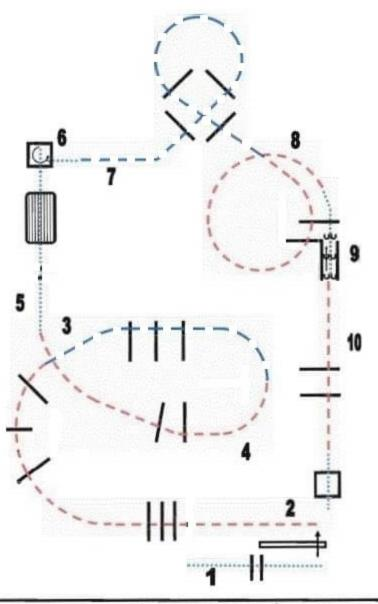
- 1. Trot to the B
- 2. Perform circle at trot as shown
- 3. Trot until even with Judge and stop
- 4. Perform 1 1/4 turn
- 5. walk to the judge
- 6. stop and set up
- 7. inspection
- 8. when dismissed back approx. 1 horse length
- 9. perform 3/4 turn and walk out

SHOWMANSHIP YOUTH L1



- 1. Trot to the B
- 2. Perform circle at trot as shown
- 3. Trot until even with Judge and stop
- 4. Perform 1/4 turn
- 5. walk to the judge
- 6. stop and set up
- 7. inspection
- 8. when dismissed back approx. 1 horse length
- 9. perform 3/4 turn and walk out

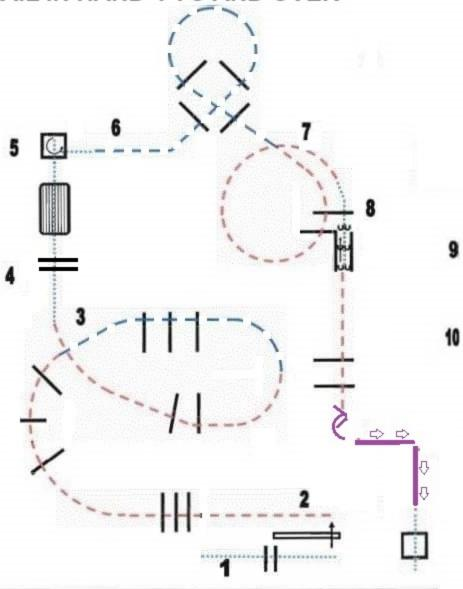
TRAIL IN HAND 2 & 3 YO



- 1. walk over to gate, open gate left hand 6. turn 1 1/4 and walk out
- 2. jog over
- 3. jog over
- 4. jog over

- 7. jog over
- 8. jog over
- 9. walk into chute, back up, walk out
- 5. walk over poles and bridge into box 10. jog
 - 10. jog over and walk over

TRAIL IN HAND 4 YO AND OVER



- walk over to gate, open gate left hand 6. jog over
- 2. jog over
- 3. jog over
- 4. walk over poles and bridge into box
 - 5. turn 1 1/4 and walk out

- 7. jog over
- 8. walk into chute, back up, walk out
- 9. jog over stop and 1/2 turn,
- 10. sidepass
- 11. walk over